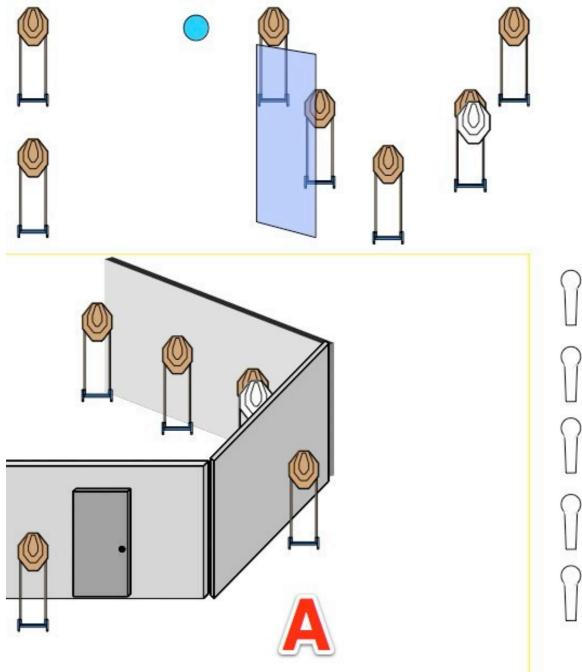
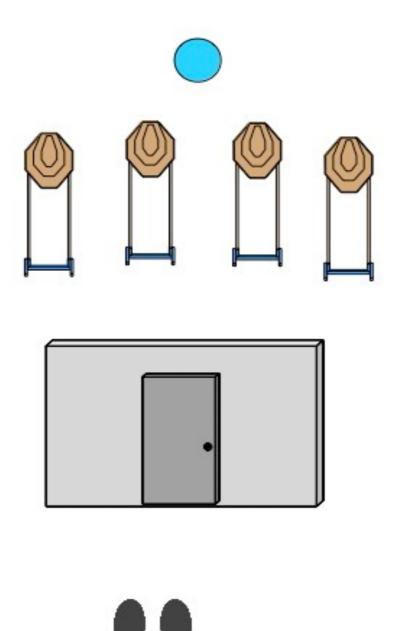
STAGE 1

Targets: 12 IPSC Mini Paper Targets, 2 N/S Mini Paper Targets, 5 AA Mini Poppers, Stop Plate
Minimum number of rounds: 30
Firearm ready condition: Gun loaded, holstered
Start position: Standing relaxed anywhere inside the demarcated area A
Time starts, stops: On audible signal, stop plate
Procedure: On the start signal engage all targets as seen from the demarcated area A



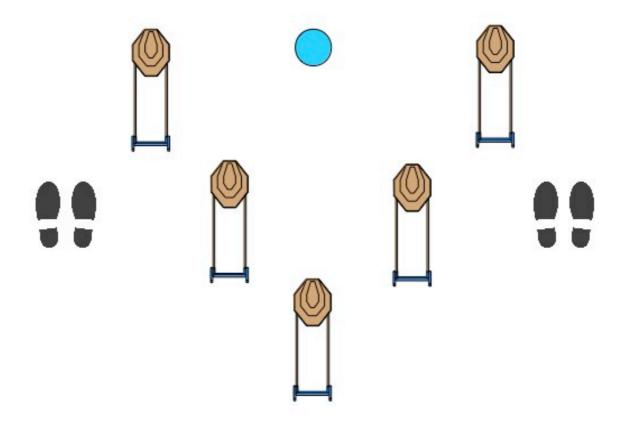
STAGE 2

Targets: 4 IPSC Mini Paper Targets, Stop Plate
Minimum number of rounds: 9
Firearm ready condition: Gun unloaded and holstered, all magazines used on belt
Start position: Standing relaxed on markers
Time starts, stops: On audible signal, stop plate
Procedure: On the start signal engage all targets as seen from the demarcated area A



STAGE 3

Targets: 5 IPSC Mini Paper Targets, Stop Plate
Minimum number of rounds: 11
Firearm ready condition: Gun unloaded, magazine inserted, holstered
Start position: Standing relaxed on markers either on left or right side
Time starts, stops: On audible signal, stop plate
Procedure: On the start signal engage all targets as seen from the demarcated area A



STAGE 4

Targets: 9 IPSC Mini Paper Targets, 2 N/S Mini Paper Targets, 4 AA Mini Poppers, Stop Plate **Minimum number of rounds:** 23

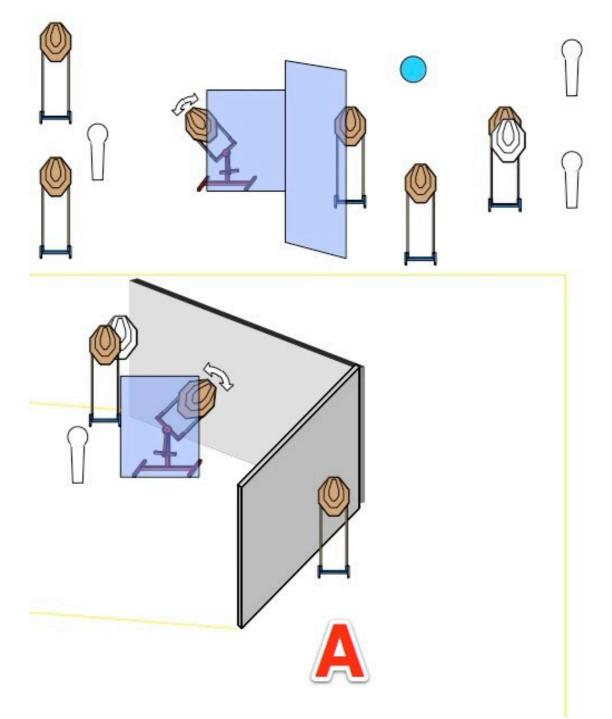
Firearm ready condition: Gun loaded, holstered

Start position: Standing relaxed anywhere inside the demarcated area A

Time starts, stops: On audible signal, stop plate

Procedure: On the start signal engage all targets as seen from the demarcated area A

Note: Popper Plates on the left side of the swingers activate the swingers on their right side



STAGE 5

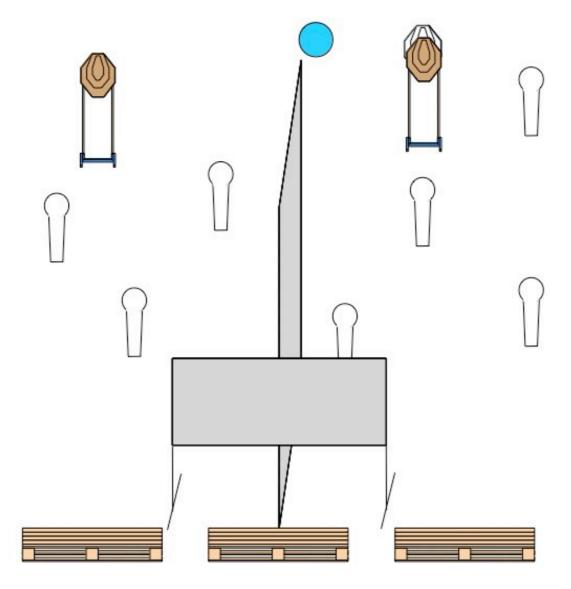
Targets: 2 IPSC Mini Paper Targets, 1 N/S Mini Paper Targets, 7 AA Mini Popper Plates, Stop Plate **Minimum number of rounds:** 12

Firearm ready condition: Gun loaded, holstered

Start position: Standing relaxed on marker

Time starts, stops: On audible signal, stop plate

Procedure: On the start signal engage all targets from on top of the wooden platforms



STAGE 6

Targets: 7 IPSC Mini Paper Targets, 1 No-Shoot Paper Target, 6 Action Air Mini Poppers, Stop Plate **Minimum number of rounds:** 21

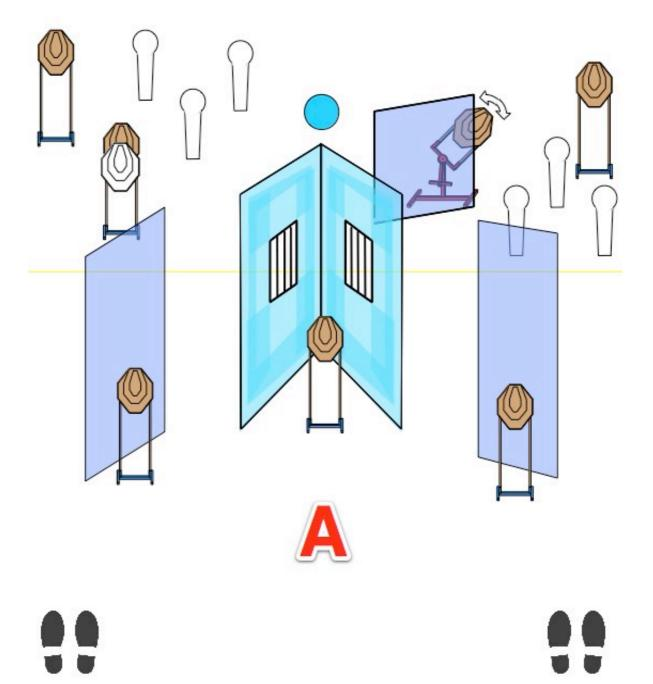
Firearm ready condition: Gun loaded, holstered

Start position: Standing on either left or right marker

Time starts, stops: On audible signal, stop plate

Procedure: On the start signal engage all targets as seen from the demarcated area A

Note: Swinger is activated by pulling a lever



STAGE 7

Targets: 2 IPSC Mini Paper Targets, 1 N/S Paper Targets, 2 Action Air Mini Poppers, Stop Plate **Minimum number of rounds:** 7

Firearm ready condition: Gun unloaded, holsterd, all magazines used on belt Start position: Sitting relaxed in the chair, hands on table on markers Time starts, stops: On audible signal, stop plate Procedure: On the start signal engage all targets as seen from the demarcated area A Note: Swinger is activated by pulling a lever

